



The Kulturladen, short KULA, is a culture center founded in 1983.





		CONTACT
ģiņ	Booking2	Adrian Rippel
Q	Itinerary (+Nightliner)3	info@kulturladen.de booking@kulturladen.de
	The Kulturladen5	+49 7531 52954
	General informations	Kulturladen e.V. Joseph-Belli-Weg 5
	Backstage7	78467 Konstanz TAT Monday-Friday
	Sound engineering9	10:00-18:30
Ş	Light engineering 11	
	Gallery 18	



Presales:



We are contractual partners with Tickets Connected and always create a quota with Reservix for the pre-sale start. Exclusivity of other pre-sale channels such as CTS Eventim cannot be accepted for contractual reasons and is not in the interest of our audience. We only create tickets on Tickets Connected. If an additional ticket provider is desired, this must be set up yourself after approval. For Facebook events with several admins, the Tickets Connected ticket link applies, unless otherwise agreed. We do not accept any refunds or subsidies for advertising costs.

Supports:



Please clarify support with us beforehand. Depending on the travel party and event, we don't always have the capacity to accommodate more bands. Our backstage and storage space for backline are limited. We generally don't have an extra budget for support. When we pay for support, we select the support ourselves and support the local music scene. Pay to Play Supports please be honest. Pay to Play Supports please be honest. The local costing for this has to be negotiated separately and is not taken over by us in full.

Gage:

If the fee is to be paid in cash, please inform us at least two weeks before the event. A prepayment is up to max. 50% accepted. Even right before the show, the payment of the fee is still a prepayment.



GEMA:

We reserve the right to pay Gema the fee only after we have received all necessary and correctly
documentstoproveit.



Hotel:

We book our artists in 3 good hotels near the Venue.



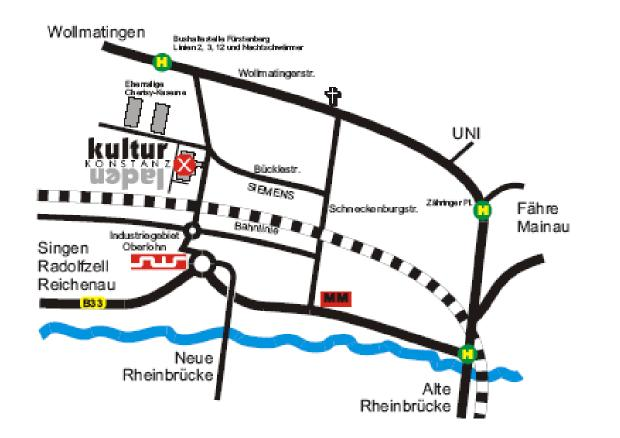
Merchandising:

Fixed space in the entrance area right next to the backstage for merchandising available. (See page 6)













Coming from Singen (A 81)

Coming from Singen on the motorway A81 drive direction Konstanz-Innenstadt/ Schweiz. While driving on the B33 you pass the turn to "Insel Reichenau", the Airport Konstanz (easy to overlook) and the Industryal area. After you passed Mc Donalds and Burger King you will get to a two lane circle. Leave the roundabout through the exit "Industriegebiet Oberlohn". Now the Street takes a left and a right bend and you get to a roundabout again. Exit the roundabout and drive over the bridge which is leading over the rail track. 50 meters behind the bridge you can see the Kulturladen Konstanz on the left side. **If you're touring in a van** you should go left at the traffic lights. Parking Place and loading is at the backside of the Kulturladen. **If you are touring with a nightliner** you should go right at the traffic lights and after 100meters you will find the gateway to the nightliner parking place on the right side.

Coming from Switzerland

After passing the Border, use direction "Alle Richtungen". Follow the Street and cross the river Rhein by using the right lane on the bridge. Now you will get to a two lane circle.

Leave the roundabout thru the exit "Oberlohn". Now the Street takes a left and a right bend and you get to a roundabout again. Exit the roundabout and drive over the bridge which is leading over the rail track. 50 meters behind the bridge you can see the Kulturladen Konstanz on the left side. **If you're touring in a van** you should go left at the traffic lights. Parking Place and loading is at the backside of the Kulturladen. **If you are touring with a nightliner** you should go right at the traffic lights and after 100meters you will find the gateway to the nightliner parking place on the right side.

Coming from Meersburg (by ferry)

After leaving the ferry, drive direction "Konstanz – Innenstadt" and/or "Schweiz". At the traffic lights in front of "Die alte Rheinbrücke" turn right and drive direction "Singen". After 500 meters you will pass the "Media Markt". After 200 more meters you will get to a two lane circle. Leave the circle through the exit "Oberlohn". Now the Street takes a left and a right bend and you get to a roundabout again. Exit the circle and drive over the bridge which is leading over the rail track. 50 meters behind the bridge you can see the Kulturladen on the left side. **If you're touring in a van** you should go left at the traffic lights.



Parking Place and loading is at the backside of the Kulturladen. **If you are touring with a nightliner** you should go right at the traffic lights and after 100meters you will find the gateway to the nightliner parking place on the right side.



Das Personal des Kulturladens ist zu jeder Zeit weisungsbefugt. Wir nutzen für Produktionen generell unsere Hausanlage für Licht und Ton.

Parkplätze:

Unfortunately we have far to less parking facilities for nightliner, minibusses and cars nearby. Therefore we would ask especially nightliner productions to come to an exact agreement with us.



Loading distance

Distance from the car park to the stage approximately 20 meters.



Capacity:

- <u>Standing capacity:</u> 450
- With seats: about 140 seats, 40 standing
- -Ò.

Sound/Light

Availability of fixed house installation for sound and light.

Lautstärke:

N (1)

In order to be able to offer our audience an optimal concert experience, we would like to have an average volume level of max. 99db(A) at FOH during the show (according to DIN 15 905 part 5). However, in this way we also want to protect the audience from too high sound pressure levels.



Information:

For any further information please visit our general homepage <u>http://www.kulturladen.de</u> You will find this information sheet as well as further information regarding general information about the Kulturladen, technology and a location plan under <u>http://www.kulturladen.de/technik.html</u>



Decorative item must correspond with fire protection class B1!

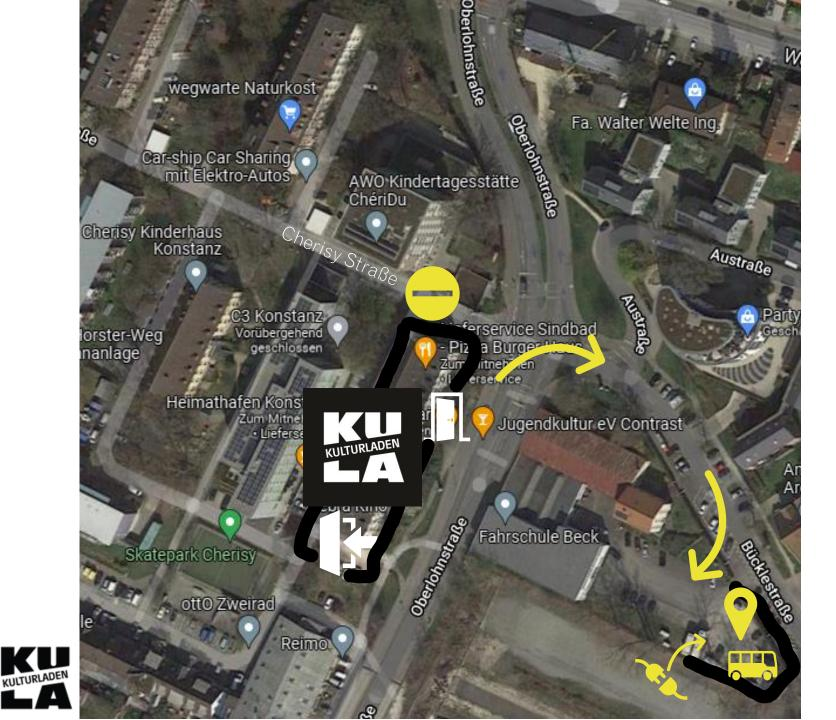
GENERAL

INFORMA-

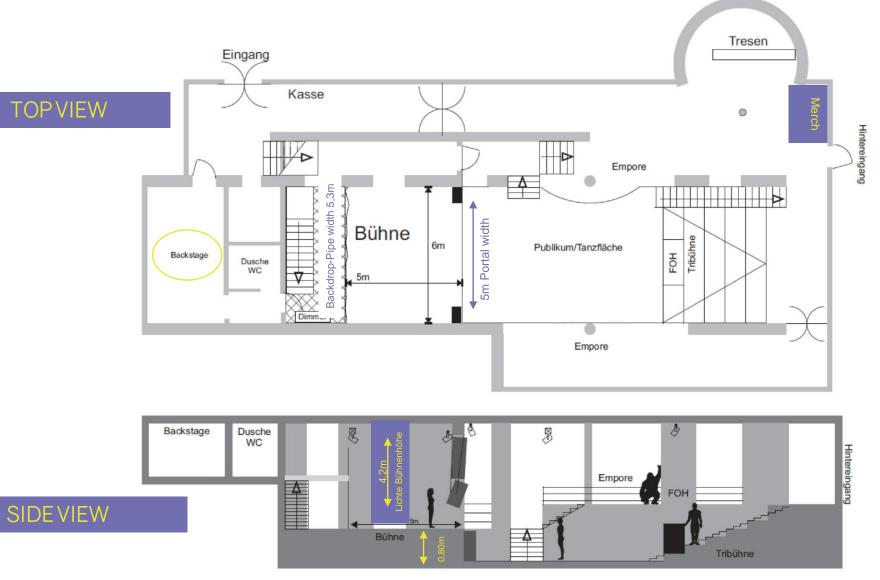
TIONS

• • •

. . .









with

the

and

THE KULT-

URLADEN

Backstage:

people

access to

bathroom

the scene.

direct

1 room for 15

Stage width	6 m
Stage depth	5 m
Höhe	1,15 m
Backdrop-Pipe	5,3 m
Portailbreite	5 m
Light stage height	4,2 m





1 room for 15 persons with direct access to the bathroom and the stage

Raum	Material
Backstage	Fridge, cutlery, couches, TV, Wifi
Badezimmer	1 toilet, 1 shower, 1 sink

BACKSTAGE

0...)

÷







FRONT-PA		
Speakers	2	KS TXII Mid-Hi Stacks mit 2"/1" B&C
	2	Frontfill/LowMids Doppel 15" B&C / 2"/1" B&C
Amping	2	RAM-Audio S6004
Subwoofer	6	R² W18 Custom Kula (B&C 18TBW100 - 1000W/8Ohm)
	2	PKNC XD5002
PA-Controller	1	BSS BLU-160
MONITORING		
Speakers/Wedges	8	Wedges coaxial R² CX14M (B&C 14CXN76 - 400W/8Ohm)
	2	Subwoofer R² W1815 (B&C 18NBX100 - 1000W/8Ohm)
Controller/Amping	2	Xilica XP-4080
	2	RAM-Audio S6004
FRONT		
Mixing console	1	Midas M32 + Midas DL 251 Stagebox
	1	Behringer X32
DJ-EQUIPMENT		
DJ-Mixer	1	Pioneer DJM-900NXS2
	1	Pioneer DJM-600
Record Player	4	Technics 1210 MK2 mit Orthofon- Systemen
CD-Player	2	Pioneer CDJ-350
-		

MICROHPONES / D	I-BOXEN	
Dynamic	4	Shure SM 58
	2	Shure Beta 58a
	2	Sennheiser e609
	1	Shure Beta 52a
	6	Shure SM 57
	1	AKG D112
Wireless	2	Shure QLX SM58
Condensor	1	Shure Beta 91a
	3	Rode NT5
	3	t.bone SC100
D/I-Box active	4	BSS AR-133
	2	LD Systems LDI 02
D/I-Box passive	4	Atelier der Tonkunst
	1	Stage Line (4-fach)
POWER SUPPLY		
PA und Backline	1	CEE 32 A







Bass Amp: Ampeg Classic SVT-410HE (4x10er)



Music Man 210 Combo



SONOR Force 2005 - Birke mit den Kesseln:

Bassdrum - 22"x17 Snare - 14" Toms 12, 13, 16

General hardware available: Hi-Hat-stand, 4 cymbal-stands, stool, pedal.

Cymbals, Snare and pedal should be brought by drummer.

Guitar Amp: Orange AD30HTC + Orange Box 4 x 12er

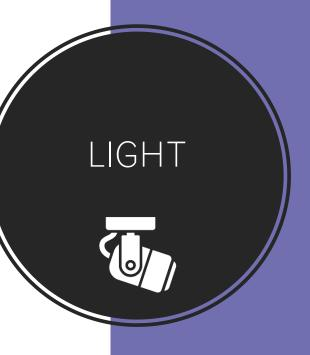






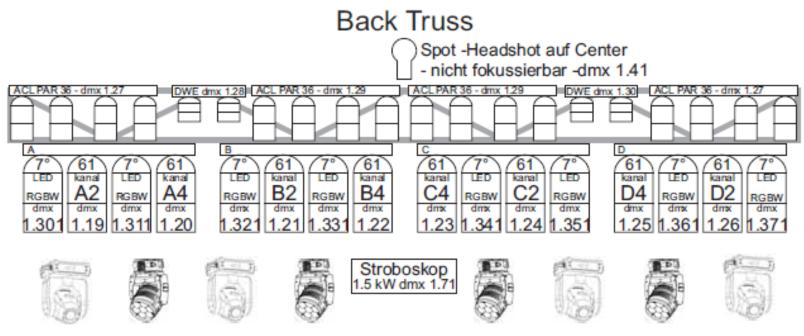
SAALLICHT		komplett stufenlos dimmbar	Alley / Wall
Desk	1	ChamSys MagicQ MQ50	
Backtruss	8	LED Cameo Flat Pro Spot	
	8	Par 64 (CP 60, CP 61)	Floorspots
	2*8	ACL-Par36	
	2*2	DWE-Par36	
	1	Profilspot (nicht fokussierbar)	
50mm Pipe (about 1meter in front of the Backtruss)	4	LED Wash GLP Impression 4Xs	Partylight
,	4	Martin Rush MH1 Profile Plus	
	1	Stroboskop 1500W	Fog/Haze
Front – Edge of the stage	8	Par 64 (CP 62)	POWER SL
	3	Fresnel 1 kW	Light
Front Portal	2	Par 64 (CP 62)	Available
	2	Fresnel/PC 1 kW	
Fronttruss above audience	4	LED Eurolite 7C-12	
	4	Par 64 (CP 61)	
	3	Fresnel 1 kW	
	2	Profiler 1 kW26°	

ey / Wall	4	LED Eurolite 7C-7 als Gasse hinter PA in ca. 1,5m und 2,2m
	4	Eurolite LED Bar RGB 252/10
orspots	4	LED Eurolite 7C-12
	4	LED Wash GLP Impression 4Xs
	2	Eurolite LED Bar RGB 252/10
	8	Par 56 T-300 (300W) (3 Dimmerkanäle verfügbar)
tylight	4	LED Cameo Flat Pro Spot
	4	LED Eurolite 7C-7
	6*4	Par 36 (ACL-like)
/Haze	1	Hazer Look UNIQUE 2.1
WER SUPPLY		
nt	1	CEE 63 A
ilable	1	CEE 16 A

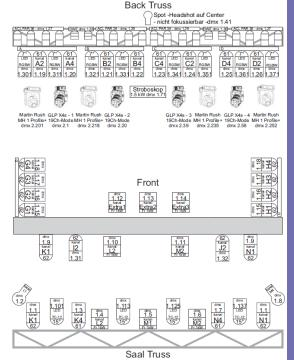




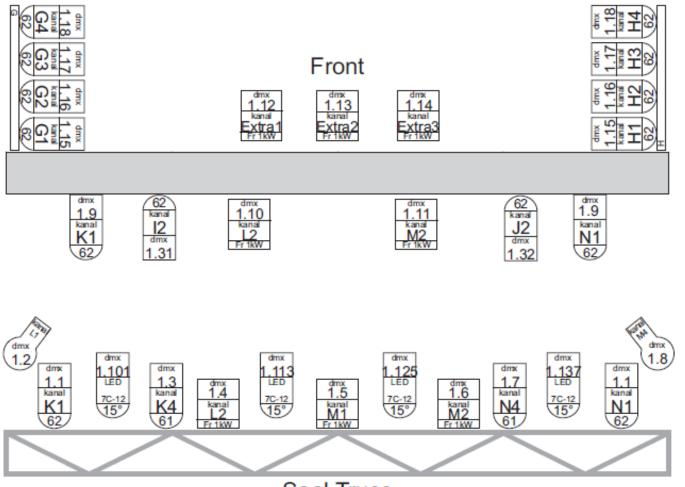




Martin Rush GLP X4s - 1 Martin Rush GLP X4s - 2 MH 1 Profile+ 19Ch-Mode MH 1 Profile+ 19Ch-Mode dmx 2.201 dmx 2.218 dmx 2.20 GLP X4s - 3 Martin Rush GLP X4s - 4 Martin Rush 19Ch-Mode MH 1 Profile+ 19Ch-Mode MH 1 Profile+ dmx 2.39 dmx 2.235 dmx 2.58 dmx 2.252













UNIVERE 1	
DMX-Adress	Spotlight
1.1-1.14	Frontlicht conventional
	Profiler/Fresnel/PAR 64
1.15-1.18	Gasse conventional
	PAR 64 symmetric
1.19-1.26	Backtruss conventional
	PAR 64
1.27 + 1.29	Backtruss ACL
1.28 + 1.30	Backtruss DWE
1.31 + 1.32	PAR 64 front stage DWE-like
1.33 - 1.35	Floorspots
1.41	Backtuss Headshot C
1.42 + 1.43	Solo Pars for position in the concert hall
1.44 + 1.45	Profiler for rear drum position C
01.01.46	Pinspots Mirrorball hall
1.47 + 1.48	Lighting DJ booth on stage
1.61 - 1.66	Pinspots as Houselight
1.67+ 1.62	LED PST-15W auf Half Mirror Ball
1.71	1500W Strobe Stage
	1 channel shutter only
1.75-78	4 Strobes for Hall (dance)

UNIVERSE 1	
DMX-Kanal	Spotlight
ab 1.101	16 LED Spots Eurolite 7C-12/7C-7 im 12- channel mode
	4 * 7C-12 Fronttruss
	4 * 7C-7 Alley
	4 * 7C-12 Floor
	4 * 7C-7 Dancefloor (houselight)
ab 1.301	12 LED Spots Cameo Flat Pro 7 Spot im 10 Kanal-Modus
	8 * Backtruss
	4 * dance floor
1.511	Hazer Look UNIQUE 2.1
UNIVERSE 2	
DMX-channel	Spotlight



2 * mobile



Eurolite LED 7C-1	2 und 7C-7 (12 Kanal Modus)
CH 1	Dimmer
CH 2	Shutter
CH 3	Red
CH 4	Green
CH 5	Blue
CH 6	Cool white
CH 7	Warm white
CH 8	Amber
СН 9	Preset Colors
CH 11	Internal programs
CH 12	Color temperature

	Cameo Flat Par Pr	o Spot (10 Kanal Modus)
	CH 1	Dimmer
	CH 2	Shutter
	CH 3	Duration
	CH 4	Red
	CH 5	Green
	CH 6	Blue
	CH 7	White
	CH 8	Color Macro (override RGB)
	CH 9	Color Temperature
KULTURLADEN	CH 10	Sound (0-5 = Off)

A

CH 1PanCH 2Pan fineCH 3Tilt
CH 3 Tilt
CH 4 Tilt fine
CH 5 Red
CH 6 Red fine
CH 7 Green
CH 8 Green fine
CH 9 Blue
CH 10 Blue fine
CH 11 White
CH 12 White fine
CH 13 Shutter



Martin Rush Mh1	Profile Plus (17 DMX Kanäle)
CH 1	Pan
CH 2	Pan fine
CH 3	Tilt
CH 4	Tiltfine
CH 5	Pan/Tilt Speed
CH 6	Dimmer
CH 7	Shutter
CH 8	Color wheel 1
CH 9	Color wheel 2
CH 10	Gobo wheel 1 (rot)
CH 11	Gobo rotation
CH 12	Gobo wheel 2 (fix)
CH 13	Prism
CH 14	Prism rot
CH 15	Iris
CH 16	Focus
CH 17	Control

Eurolite LED Bar RGB 252/10		
(12-channel mode	es)	
CH 1	MODE Dmx 1-15 für 12 Kanal-Modus	
CH 2	Dimmer	
CH 3	Flash	
CH 4/5/6	RGB-Modul 1	
CH 7/8/9	RGB-Modul 2	
CH 10/11/12	RGB- Modul 3	
(6-Kanal-Modus)		
CH 1	MODE Dmx 6-30 für 6 Kanal-Modus	
CH 2	Dimmer	
CH 3	Flash	
CH 4/5/6	RGB alle Module	
Strobe-Controller DMX-10V		
0-249	Bitzgeschwindigkeit	
250-255	single flash	
Pinspot Half mirror ball Eurolite LED PST-15		
CH 1	Shutter	
CH 2	Dimmer	
Hazer Look UNIQUE 2.1		
CH 1	Pump	
CH 2	Ventilator	





Main entry for the Kula Concert Hall & Kula bar



Little parking at the back entry



Back entry to unload



Big parking under the bridge



GALERIE **•**












Concert hall and its bar

















GALERIE